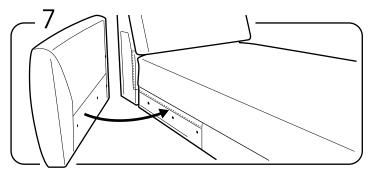


Attach previously unmounted metal brackets with M6 \times 20 bolts to the sleeper chaise side.

Attach the chaise backrest to the storage box with 4pcs M6 x 55 bolts.

M6X55mm X4

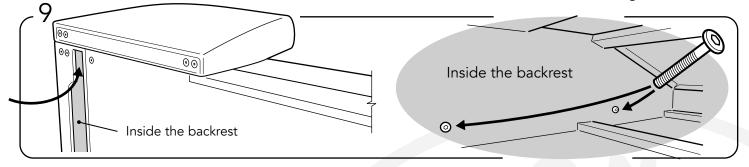




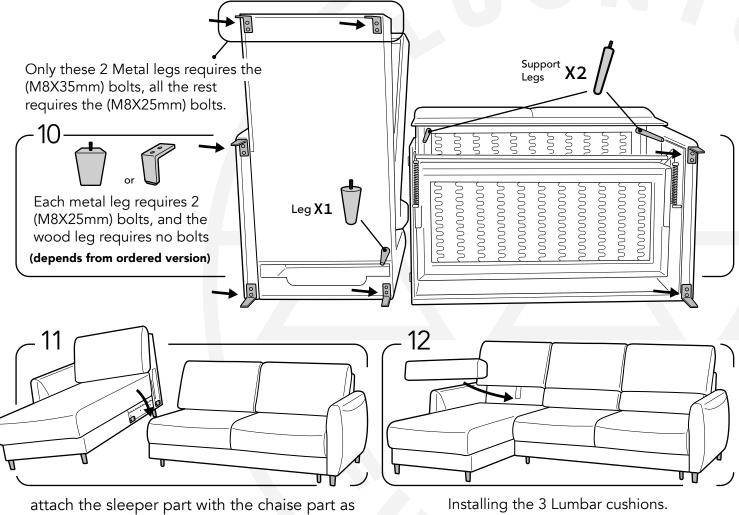
6

Place the armrest next to the chaise.

Fix the armrest first with two M6 x 55 bolts from inside the storage box.



Close the chaise, turn it to the side and fix the armrest from inside the backrest with two M6 x 55 bolts.



shown on picture. Be sure that the both metal brackets are attached correctly!

